

Biological Forum – An International Journal

14(1): 470-476(2022)

ISSN No. (Print): 0975-1130 ISSN No. (Online): 2249-3239

Mutagenic Effectiveness and Efficiency of Chemical Mutagens in Barnyard millet (*Echinochloa frumentacea*)

M. Karthikeyan^{1*}, C. Vanniarajan², M. Vetriventhan³, A. Nirmalakumari⁴, R. Shanmuga Sundaram⁵, T. Sivakumar⁶ and G. Srinivasan⁷

 ¹Ph.D. Scholar, Department of Plant Breeding and Genetics, Agricultural College and Research Institute, Madurai, (Tamil Nadu), India.
 ²Professor and Head, Department of Plant Breeding and Genetics, Agricultural College and Research Institute, Madurai, (Tamil Nadu), India.
 ³Senior Scientist, Gene Bank, ICRISAT, Patancheru, (Telangana), India.
 ⁴Professor, Centre of Excellence for Millets Athiyandal, Thiruvannamalai, (Tamil Nadu), India.
 ⁵Professor and Head, Department of Soils and Environment, (Tamil Nadu), India.
 ⁶Associate Professor, (Crop Physiology), Department of Seed Science and Technology, (Tamil Nadu), India.

> (Corresponding author: M. Karthikeyan*) (Received 20 October 2021, Accepted 20 December, 2021) (Published by Research Trend, Website: www.researchtrend.net)

ABSTRACT: Mutagenic effectiveness and efficiency of individual treatments of Ethyl Methane Sulphonate (EMS) and Sodium Azide (SA) were assessed in Barnyard millet. The treatments included three doses each of EMS and SA calculated based on their Lethal Dose (LD_{50}). Different types of chlorophyll mutants namely *albino, xantha, chlorina, striata, alboviridis, xanthoviridis* and *albomaculata* were observed in the M₂ population. Based on plant survival and chlorophyll mutation frequency in M₂ generation, the effectiveness and efficiency were calculated for both the chemical mutagens. Mutagenic effectiveness and efficiency increased with the decrease in the concentration of mutagen. Hence, lower doses of chemical mutagens have proved to be more effective and beneficial in inducing mutations in barnyard millet.

Keywords: Barnyard millet, Chemical mutagens, Mutagenic effectiveness and efficiency, Mutation breeding, Ethyl Methane Sulphonate, Sodium Azide.

INTRODUCTION

Barnyard millet (Echinochloa sp.), an ancient domesticated crop is highly nutritious and widely cultivated in the Semi-Arid tropics of Asia and Africa. It has a species diversity of around 35, of which two are cultivated: Echinochloa esculenta (Japanese barnyard millet) and Echinochloa frumentacea (Indian barnyard millet) which are grown as minor cereals across Japan, Korea, north-eastern parts of China, India, Pakistan and Nepal (Yabuno, 1987). It is not only grown for human consumption as a Nutri-cereal, but also as an excellent fodder cereal crop (Vetriventhan, 2020). Barnyard millet straw is superior to rice, oat or Timothy straw in terms of protein and calcium content (Obara, 1936). Also, it has good agronomic features, high nutritional value and tolerance to various biotic and abiotic stresses (Kim et al., 2011). Despite having several advantages, the cultivable area of barnyard millet in India is only 0.146 m ha with an average production of 0.151 m t. It is cultivated only across the southern and north-western districts of Tamil Nadu (Nirmalakumari and Vetriventhan, 2009). To widen their area of cultivation genetic improvement is a necessity. Species *Echinochloa* is highly autogamous with small florets and due to earlier and slight opening of flowers, pollen availability is less which makes emasculation and artificial hybridization difficult.

Spontaneous beneficial mutations occur seldom in any crop. Induced mutagenesis is the best alternative breeding method suggested. To generate variability, it is essential to select effective and efficient mutagens to recover a high frequency and range of desired mutations. Mutagens may be chemical or physical and among them, the common one is Ethyl Methane Sulfonate (EMS) and Sodium Azide (SA) which

Karthikeyan et al.,

induces random, point mutations across the genome. Among the chemical mutagens, EMS is the most strong and effective, and it is highly successful in generating mutations (Priyadharshni *et al.*, 2020). Mutagenic effectiveness is measured in terms of mutations induced per unit dose of mutagen, while efficiency is the ratio of the frequency of mutations induced concerning the biological damage (Vinithasri *et al.*, 2020). Both mutagenic effectiveness and efficiency are the deciding factors in generating desirable mutations by any mutagen (Konzak *et al.*, 1965, Nilan *et al.*, 1965).

To determine the efficacy of the mutagens chlorophyll mutations are one of the main criteria that may be beneficial in understanding different physiological activities and biochemical reactions. Although mutagens induce alterations in the nucleotide sequence of DNA, each mutagen has a unique mode of action. Furthermore, a mutagen may efficiently cause mutations, but the associated undesired consequences like mortality or sterility may reduce its effectiveness.

The barnyard millet crop is still unexplored and limited varieties had been released so far. Among those, the variety MDU 1 released from Agricultural College and Research Institute, Madurai during 2017 maturing at 90-95 days is occupying a larger area in the southern zone of Tamil Nadu. To ensure proper cultivation under any cropping system, early maturing varieties have to be developed. In this regard without altering the existing yielding potential, early mutants of the variety MDU 1 have to be isolated. Considering these aspects, the present study was taken up to evaluate the effectiveness and efficiency of the chemical mutagen EMS and SA to recover a high frequency and spectrum of beneficial mutations in MDU 1 barnyard millet.

MATERIALS AND METHODS

Barnyard millet variety MDU 1 which is a popular high yielder widely cultivated across various districts of Tamil Nadu was subjected to mutagenic treatments with EMS and SA. Seed materials for the experiment were collected from the Department of Plant Breeding and Genetics, Agricultural College and Research Institute, TNAU, Madurai where the variety had been evolved. Moisture content (12%) and purity of the seeds had been ensured and 400 well-filled seeds for each treatment had been selected. The selected seeds were pre-soaked in distilled water for 12 hours at room temperature. The imbibed seeds were taken out after decanting the excess water and dried in shade for 6 hours. After shade drying, the seeds were soaked with a fresh solution of Ethyl Methane Sulphonate (pH 7.0) and Sodium Azide (pH 3.0) prepared in phosphate buffer at different concentrations (05, 10, 20, 30, 40, 50 and 60 mM). After ensuring uniform treatment of the seeds, the seed material was washed with running tap water to remove the excess chemical. Control seeds were soaked in buffer solution alone. The chemical treated seeds (M₀) along with control were sown immediately in a roll paper towel for germination and also in the field at the research plot of the Department of Plant Breeding and Genetics, Agricultural College and Research Institute, Madurai. Each M₁ plant was harvested individually and grown as a plant to progeny row to raise the M₂ population. Different kinds of chlorophyll mutants were scored from emergence till the age of four weeks in M₂ generation. Chlorophyll mutants were used to evaluate the mutagenic effect. During the first four weeks after germination, the M₂ generation was tested for lethal chlorophyll mutations, whereas viable chlorophyll and morphological viable mutations were scored throughout the crop. The mutant characterisation carried out was following categorization given by Gustafsson, (1940). The distinct chlorophyll mutants (albino, xantha, chlorina, striata, alboviridis, xanthoviridis and albomaculata) were observed in the M₂ generation of MDU 1 Barnyard millet were

Chlorophyll Mutants	Description
Albino	The entire seedling is devoid of chlorophyll pigment and has white leaves. It does not survive beyond 10-12 days after germination
Xantha	Yellow-coloured leaves with no chlorophyll pigment (survived for up to 10 to 12 days after sowing)
Chlorina	The leaves are light green, and the majority of them drop off within 20 days. Few vigorous seedlings will survive.
Striata	They have green and yellow-white longitudinally striped leaves that are viable.
Xantha-Viridis	Seedlings are distinguished by the presence of both viridine green and brilliant yellow colours on the same leaf.
Alboviridis	Initially white and later becomes normal plants
Albomaculata	White dots on green leaves

Using Konzak's (1965) formula, mutagenic effectiveness and efficiency were calculated using the parameters collected in M_1 and M_2 generation. Mutagenic effectiveness and efficiency Chemical mutagen Mutagenic effectiveness =

Mutation frequency (Mf)

Concentration of mutagen $(\%) \times$ Time (Hours) Where,

Karthikeyan et al.,

Mutation frequency (Mf) – Frequency of chlorophyll or viable mutations on M₁ and/or M₂ plant basis. **Mutagenic efficiency**

Mutagenic efficiency =

Mutation frequency (Mf)

Per cent Injury (I) or Per cent Lethality (L)

or Per cent Sterility (S)

Where

Mf – Frequency of viable/cholorophyll mutants in M_1 / M₂ generation

I – Per cent of seedling injury in M_1 / M_2 generation

L – Per cent of lethality in M_1 / M_2 generation

S – Per cent of pollen sterility in M_1 / M_2 generation **Mutation rate**

Mutation rate =

Sum of values of efficiency or effectiveness of particular mutagen

No. of treatments of particular mutagen

RESULTS AND DISCUSSIONS

The biological damages and chlorophyll mutants obtained in the M₁ and M₂ generations can be used to assess mutagen's efficiency. The most efficient method for assessing mutagen-induced genetic alterations in target plant genotypes is to measure the chlorophyll spectrum in M₂ generation (Eswaramoorthy et al., 2021). The effectiveness and efficiency of Ethyl Methane Sulphonate and Sodium Azide on MDU 1 barnyard millet were investigated in this study (Table 1). Hence the efficiency of a Sodium Azide was better than the EMS concerning lethality. It implies that the higher the amount of mutagen, the greater the effect on the genome of organisms. It increases the possibility of structural abnormalities and indels formation in the genome. However, the odds of acquiring a higher frequency of beneficial mutation are unaltered by the higher abnormalities caused in the genome. Even small point mutations induced by low dosages of mutagen have yielded amazing results in mutation breeding. As a result, it is vital to investigate the efficacy and efficiency of mutagens in the M₂ generation based on chlorophyll mutants.

	Table 1: Chlore	ophyll mutation	frequencies i	n M ₂ generation	•			
	No. of	M ₁ plants	No. of	M ₂ seedlings	Mutation fr	Mutation frequency (%)		
Mutagens (Dose/Conc.)	Plants forwarded	Segregating	Studied	Chlorophyll mutants	M ₁ plant basis	M ₂ seedling basis		
Control	60	0	619	0	0	0		
		EM	S					
10 mM	191	42	2381	98	21.98	4.11		
20 mM	173	30	1798	71	17.34	3.94		
30 mM	155	23	1236	53	14.83	4.28		
EMS Mean					18.05	4.11		
		Sodium	Azide					
10 mM	184	39	2148	83	21.19	3.86		
20 mM	167	26	1567	64	15.56	4.08		
30 mM	143	21	1134	46	14.68	4.05		
Sodium Azide Mean					17.14	3.99		

The maximum reduction in plant height on the 30^{th} day was noticed (47.09 cm in EMS and 45.45 cm in SA) for both the chemical mutagen. Plant height retardation may be attributed to the inhibitory action of enzymes during the early growth phase, the formation of growth retardants, changes in enzyme specificity, a delay in the commencement of first meiosis (Natarajan, 1958), inhibition of cell division, and a reduction in IAA level (Miura et al., 1974). Survival rate on the 30th day was observed in both the chemical mutagens and compared with the control. In treatment (50 mM) of both the chemical mutagen exhibited a greater reduction in survival rate. Inhibition of mitosis chromosomal aberrations and inhibition of auxin synthesis (Skoog, 1935) results in the reduction of survival percentage over control. By increasing the dose of mutagens, the seed fertility of MDU 1 Barnyard millet gets affected. It is caused mainly due to point mutation, physiological

disturbance, chromosomal aberrations and also upset in the genetic equilibrium (Ramya et al., 2014). The reduction in seed fertility was ranged from 87.4 (10 mM) to 69.2 (50 mM) for EMS and Sodium Azide ranged from 86.8 (10 mM) to 67.6 (50 mM) respectively.

The chlorophyll mutants were ineffective in the crop improvement/breeding programme, but they were a significant measure of mutagenic efficacy and efficiency in M₂ generation. Chlorophyll deficit types can emerge as a result of cytoplasmic gene modification and the majority of them are deleterious throughout crop growth (Prasanth, 2019). The majority of the chlorophyll mutants perished at an early stage, with only a handful exhibiting impaired growth and development. Polygenes at many loci regulated the occurrence of chlorophyll mutants (Bind et al., 2016). Only a few chlorophyll mutants can outgrow and

develop normally. Several studies found a dosedependent increase in chlorophyll mutations (Barshile, 2006), whereas others found a dose-dependent decrease (Wani *et al.*, 2011).

The spectrum of chlorophyll mutants was diverse in MDU 1 Barnyard millet, consisting of *albino, xantha, chlorina, striata, alboviridis, xanthoviridis and albomaculata* were obtained and depicted in (Fig. 1). *Albino* followed by *Xantha* were the most predominant chlorophyll mutants and *Albomaculata* is the less predominant mutant in the present study. *Albino* was

characterized by white leaves of seedling and it survived for 10 - 12 days after germination. The order of spectrum of chlorophyll mutants in MDU 1 Barnyard millet is *Albina* (80.81) > *Xantha* (66.91) > *Chlorina* (57.06) > *Striata* (40.00) > *Xanthoviridis* (26.5) > *Alboviridis* (25.55) > *Albomaculata* (9.08) for EMS and for Sodium Azide *Albino* (83.22) > *Xantha* (66.84) > *Chlorina* (63.61) > *Striata* (31.66) > *Alboviridis* (26.38) > *Xanthoviridis* (15.64) > *Albomaculata* (12.87) respectively (Table 2 and Fig. 2).


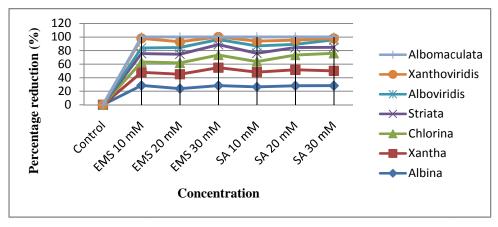


Fig. 1. Chlorophyll mutants obtained in M₂ generation of Barnyard millet.

Table 2: Frequency of	different types of	chlorophyll mutants	in M ₂ generation.
-----------------------	--------------------	---------------------	-------------------------------

	Total		Relative percentage of chlorophyll mutants (%)					
Mutagens (Dose/Conc.)	chlorophyll mutants	Albino	Xantha	Chlorina	Striata	Alboviridis	Xanthoviridis	Albomaculata
Control	0	0	0	0	0	0	0	0
				EMS				
10 mM	98	28.57	19.38	15.30	12.24	8.16	14.28	2.04
20 mM	71	23.94	21.12	16.90	12.67	9.85	8.45	7.04
30 mM	53	28.30	26.41	18.86	15.09	7.54	3.77	-
EMS Mean	74	26.93	22.30	17.02	13.33	8.51	8.83	4.54
			So	odium Azide				
10 mM	83	26.50	21.68	15.66	12.04	10.84	7.22	6.02
20 mM	64	28.12	23.43	21.87	10.93	4.68	6.25	4.68
30 mM	46	28.26	21.73	26.08	8.69	10.86	2.17	2.17
Sodium Azide Mean	64.33	27.62	22.28	21.20	10.55	8.79	5.21	4.29





Based on the several types of chlorophyll mutants acquired from a single plant progeny of the M_1 generation, it was categorized into one type, two types, and three types of mutations (i.e., single and multiple mutations). The occurrence of multiple mutational events may result in the change of several genes,

resulting in the alteration of various enzymes and proteins, culminating in the pleiotropic effect. The highest number of two type and three type mutants were observed in 10 mM of Ethyl Methane Sulphonate (Table 3).

Table 3: Estimates of	of M ₁ plants	s segregating	for single and	multiple chloror	phyll mutations in M ₂ g	generation.

	Number of	Number of	Number of M ₁ plant progenies segregating for mutation						
Mutagens	M ₂ plant	M ₂ plant		Frequency			Percentage		
(Dose/Conc.)	progenies Studied	progenies segregating	One Type	Тwo Туре	Three Type	One Type	Тwo Туре	Three Type	
			EN	AS					
10 mM	2381	98	72	19	7	73.46	19.38	7.14	
20 mM	1798	71	58	11	2	81.69	15.49	2.81	
30 mM	1236	53	39	9	5	73.58	16.98	9.43	
			Sodiun	n Azide					
10 mM	2148	83	69	10	4	83.13	12.04	4.81	
20 mM	1567	64	54	7	3	84.37	10.93	4.68	
30 mM	1134	46	35	8	3	76.08	17.39	6.52	

Mutagenic effectiveness and efficiency based on seedling injury, lethality and sterility were calculated on M_1 and M_2 generation. Ethyl Methane Sulphonate was found to be more effective than Sodium Azide. In M_1 generation, the maximum mutagenic effectiveness was recorded at 10 mM of EMS (54.95) and the minimum was recorded at 30 mM of Sodium Azide (12.23). The maximum mutagenic effectiveness was recorded at 10 mM of EMS (10.27) and the minimum was recorded at 30 mM of Sodium Azide (3.37) in M_2 generation. A similar pattern of findings was recorded by Yadava *et al.* (2003) in Kodo millet.

In M_1 generation, based on lethality (L) the highest efficiency was recorded in 10 mM of EMS (112.77) and the lowest mutagenic efficiency was recorded in 30 mM of SA (23.98). Based on injury (I), the maximum efficiency was observed at 10 mM of EMS (232.10) and the minimum mutagenic efficiency was observed at 30 mM of SA (54.16) (Table 4 and Fig. 3). Based on sterility (S), the mutagenic efficiency was maximum in 10 mM of EMS (664.04) and minimum in 30 mM of SA (80.61). In M_2 generation, based on lethality, the highest efficiency was observed in 10 mM of EMS (52.69) and the lowest mutagenic efficiency was observed in 30 mM of SA (5.50). Based on injury, the maximum efficiency was recorded at 10 mM of EMS (108.44) and the minimum mutagenic efficiency was recorded at 30 mM of SA (12.43) (Table 5 and Fig. 4). Based on sterility, the mutagenic efficiency was maximum in 10 mM of EMS (310.27) and minimum in 30 mM of SA (18.50).

The frequency of chlorophyll mutants was found to be dose-dependent in this experiment. The effectiveness was highest in EMS (10 mM) followed by SA (10 mM), while efficiency based on chlorophyll mutants was high in EMS than SA. From an overall perspective, the results revealed that the MDU 1 Barnyard millet responded well to both the chemical mutagens. The chemical mutagen Ethyl Methane Sulphonate is the effective and efficient one for inducing chlorophyll mutants in the variety MDU 1 Barnyard millet. It showed the sign of generating more variability in the segregating population for various quantitative characters.

	Percent	Percent	Seed	Mutants		Ef	ficiency (%	6)
Mutagens (Dose/ Conc.)	survival reduction on 30 th day (Lethality)	height reduction on 30 th day (Injury)	fertility reduction (Sterility)	100 M ₁ Plants (Mp)	Effectiveness (%)	Lethality	Injury	Sterility
			EMS					
10 mM	19.49	9.47	3.31	21.98	54.95	112.77	232.10	664.04
20 mM	46.21	16.29	9.95	17.34	21.67	37.52	106.44	174.27
30 mM	57.40	21.97	13.93	14.83	12.35	25.83	67.50	106.46
			Sodium Az	ide				
10 mM	22.76	15.47	6.34	21.19	52.97	93.10	136.97	334.22
20 mM	48.48	19.63	10.87	15.56	19.45	32.09	79.26	143.14
30 mM	61.20	27.10	18.21	14.68	12.23	23.98	54.16	80.61

Table 4: Mutagenic Effectiveness and Efficiency (Chlorophyll mutants) on M₁ plant basis.

-

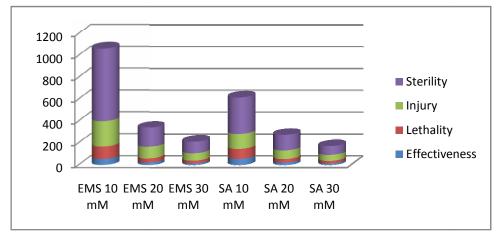


Fig. 3. Mutagenic Effectiveness and Efficiency (Chlorophyll mutants) on M₁ plant basis.

	Table 5: Mutagenic Effectiveness and Efficienc	v (Chlorophyll mutants) on M ₂ plant basis.
--	-------------------------------------------------------	--------------------------------------------------------

	Percent	Percent	Seed	Mutants		Ef	Efficiency (%)	
Mutagens (Dose/Conc.)	survival reduction on 30 th day (Lethality)	height reduction on 30 th day (Injury)	fertility reduction (Sterility)	100 M ₂ Plants (Mp)	Effectiveness (%)	Lethality	Injury	Sterility
			EMS	5				
10 mM	19.49	9.47	3.31	4.11	10.27	52.69	108.44	310.27
20 mM	46.21	16.29	9.95	3.94	4.92	10.64	30.20	49.44
30 mM	57.40	21.97	13.93	4.28	3.56	6.20	16.20	25.55
			Sodium A	Azide				
10 mM	22.76	15.47	6.34	3.86	9.65	42.39	62.37	152.20
20 mM	48.48	19.63	10.87	4.08	5.1	10.51	25.98	46.91
30 mM	61.20	27.10	18.21	4.05	3.37	5.50	12.43	18.50

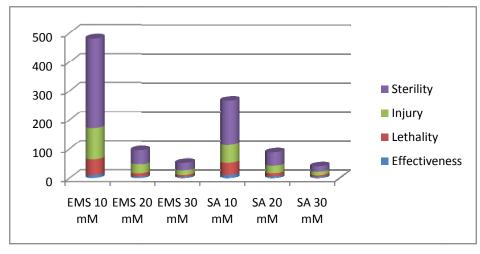


Fig. 4. Mutagenic Effectiveness and Efficiency (Chlorophyll mutants) on M₂ plant basis.

Acknowledgment. The authors are gratified to head of department of Plant Breeding and Genetics, Agricultural College and Research Institute, Madurai for provided necessary support throught the period of this investigation.

Conflict of Interest. None.

REFERENCES

Barshile, J. D. (2006). Induction of genetic variability in chickpea employing SA, EMS and gamma

rays (Doctoral dissertation, Ph. D. thesis. University of pune).

- Bind, D., Dwivedi, V. K., and Singh, S. K. (2016). Induction of chlorophyll mutations through physical and chemical mutagenesis in cowpea [*Vigna unguiculata* (L.) Walp.]. *International Journal of Advanced Research*, 4(2): 49-53.
- Eswaramoorthy, V., Kandasamy, T., Thiyagarajan, K., Vanniarajan, C., and Jegadeesan, S. (2021). Effectiveness and efficiency of electron beam in comparison with gamma rays and ethyl methane

Karthikeyan et al.,

sulfonate mutagens in cowpea. Applied Radiation and Isotopes, 171: 109640.

- Gruszka, D., Szarejko, I., and Maluszynski. M. (2012). "Sodium azide as a mutagen." *Plant mutation breeding and biotechnology* : 159-166.
- Gustafsson, A. (1940). The mutation system of the chlorophyll apparatus. Lunds. Univ. Arrskr. N.F. Adv. 36: 1-40.
- Kim, J. Y., Jang, K. C., Park, B. R., Han, S. I., Choi, K. J., Kim, S. Y., Oh, SH., Ra, J. E., Ha, TJ., Lee, J. H., Hwang, J. Y., Kang, H. W. and Seo, W. D. (2011). Physicochemical and antioxidative properties of selected barnyard millet (*Echinochloa utilis*) species in Korea. *Food Sci. Biotechnol.*, 20: 461–469.
- Konzak, C. F. (1965). Efficient chemical mutagenesis. In: The use of induced mutations in plant breeding. Report of the FAO/IAEA technical meeting organized by the food and agriculture organization of the United Nations and the International Atomic Energy Agency in cooperation with the European Association for Research on Plant Breeding, Rome, Italy: FAO
- Miura, K., Hashimoto, T. and Yamaguchi, H. (1974). Effect of gamma-irradiation on cell elongation and auxin level in Avena coleoptiles. *Radiation Botany*, 14(3): 207-215.
- Natarajan, A. T. (1958). Cytogenetical Study of the Effects of Mutagens of Plants with Special Reference to the Induction of Mutations (Doctoral dissertation, IARI, Division of Botany, New Delhi).
- Nilan, R. A., Konzak, C. F., Wagner, J., and Legault, R. R. (1965). Effectiveness and efficiency of radiations for inducing genetic and cytogenetic changes. The Use of Induced Mutations in Plant Breeding. *Radiation Botany*, 5(Suppl.): 71-91.
- Nirmalakumari, A., and Vetriventhan, M. (2009). Phenotypic analysis of anther and pollen in diversified genotype of barnyard millet (*Echinochloa frumentaceae*) floral

characters. ICFAI Univ. Journal of Genetics Evolution., 2: 12–16.

- Obara, T. (1936). On the nutritive value of Japanese barnyard millet. J. Agric. Chem. Soc. Japan, 12, 1049-1058.
- Prasanth, G. (2019). Studies on mutagenic effectiveness and mutagenic efficiency of chlorophyll mutans in cluster bean [Gyamopsis tetragonoloba (L) Taub] Variety MDU. Int. J. Commun, Syst., 7, 3229-3233..
- Priyadharshni, S., S. Saravanan, K. Elanchezyan, A. Kavitha Pushpam, and M. Arumugam Pillai (2020).
 "Efficiency and effectiveness of physical and chemical mutagens in cowpea (*Vigna ungiculata* (L.) Walp). *Electronic Journal of Plant Breeding*, 11(3): 803-808.
- Ramya, B., Nallathambi, G. and Ram, S. G. (2014). The effect of mutagens on M1 population of black gram (Vigna mungo L. Hepper). African Journal of Biotechnology, 13(8): 951-956.
- Skoog, F. (1935). The effect of x-irradiation on auxin and plant growth. *Journal of Cellular and Comparative* physiology, 7(2): 227-270.
- Vinithashri, G., Manonmani, S., Anand, G., Meena, S., Bhuvaneswari, K. and John Joel, A. (2020). Mutagenic effectiveness and efficiency of sodium azide in rice varieties. *Electronic Journal of Plant Breeding*, 11(01): 197-203.
- Wani, M. R., Khan, S., and Kozgar, M. I. (2011). Induced chlorophyll mutations. I. Mutagenic effectiveness and efficiency of EMS, HZ and SA in mungbean. Frontiers of Agriculture in China, 5(4): 514-518.
- Yabuno, T. (1987). Japanese barnyard millet (*Echinochloa utilis*, Poaceae) in Japan. *Econ. Bot.*, 41: 484-493.
- Yadava, H. S., Tikle, A. N., and Bhagat, D. V. (2003). Effect of induced mutation through gamma rays on growth and yield parameters of kodo-millet. *J. Soil and Crops*, 13(1): 25-28.

How to cite this article: M. Karthikeyan, C. Vanniarajan, M. Vetriventhan, A. Nirmalakumari, R. Shanmuga Sundaram, T. Sivakumar and G. Srinivasan (2022). Mutagenic Effectiveness and Efficiency of Chemical Mutagens in Barnyard millet (*Echinochloa frumentacea*). *Biological Forum – An International Journal*, *14*(1): 470-476.